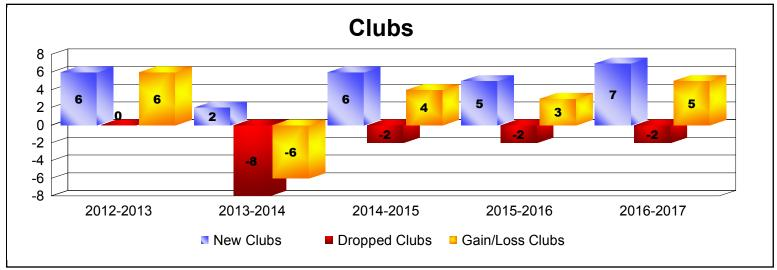
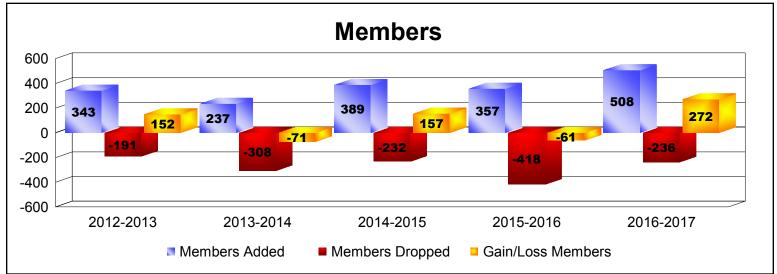
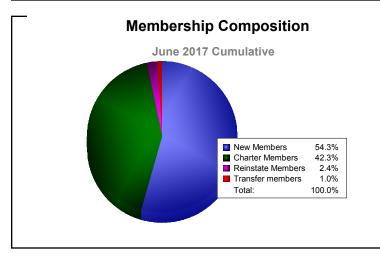
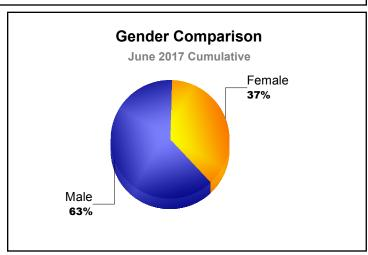
District 322C5 As of June 2017 Cumulative

Year	New Clubs	Dropped Clubs	Gain/ Loss Clubs	New Members	Charter Members	Reinstate Members	Transfer Members	Total Member Added	Total Members Dropped	Gain/ Loss Members
2012-2013	6	0	6	158	134	40	11	343	-191	152
2013-2014	2	-8	-6	165	46	24	2	237	-308	-71
2014-2015	6	-2	4	208	137	15	29	389	-232	157
2015-2016	5	-2	3	137	129	68	23	357	-418	-61
2016-2017	7	-2	5	276	215	12	5	508	-236	272
Average	5	-3	2	189	132	32	14	367	-277	90









MBR0065 Page 1 of 1 7/21/2017 12:51:34PM